RESEARCH ARTICLE

OPEN ACCESS

Effect of operational parameters on the performance of a kenaf harvester

Thomas A. AYORINDE^{1,2*} and Oseni K. OWOLARAFE²

¹National Biotechnology Development Agency, Abuja, Nigeria, ²Department of Agricultural and Environmental Engineering, Obafemi Awolowo University, Ile-Ife, Nigeria.

*Correspondence should be addressed to Thomas A. Ayorinde: ayorindeadedayo@gmail.com

Abstract

Aim of study: To develop a kenaf harvesting technology, that will improve kenaf production efficiency. This study evaluated the effect of some operation parameters on the performance of a tractor-mounted kenaf (*Hibiscus cannabinus* L.) harvester.

Area of study: The experiment was performed at the Teaching and Research Farm of the Obafemi Awolowo University, Ile Ife, Nigeria.

Material and methods: The experiment was initiated after 10 weeks of planting kenaf on the experimental field. The experimental design was a $3 \times 4 \times 5$ experiment evaluating the effect of kenaf maturity (average stem diameter at week after planting (WAP) 10, 12, 14 and 16), kenaf varieties ('Cuba 108', 'Ifeken 400' and 'Ifeken Di 400') and forward speed of the tractor (2, 3.5, 5, 6.5 and 7.7 km/h) on effective field capacity, field efficiency, and operational loses of the machine.

Main results: The effective field capacity of the machine decreased with increase in plant maturity and increased with increase in forward speed of the machine. The optimal value of the effective field capacity was 2.13 ha/day, when harvesting 'Ifeken 400', at crop maturity of 10 WAP, and forward speed was 5 km/h. The field efficiency of the machine was found to decrease with increase in crop maturity and forward speed of the machine. The field efficiency of the machine was 97%, with 'Ifeken 400' crop maturity of 10 WAP and forward speed of 2 km/h.

Research highlights: The crop maturity, kenaf variety and forward speed of tractor have effect on the effective field capacity, field efficiency and the operational loss of the tractor-mounted kenaf harvester.

Additional key words: operation parameters; crop maturity; varieties; forward speed; effective field capacity; field efficiency.

Abbreviations used: FS (forward speed of machine); PTO (power take-off); V (crop varieties); WAP (weeks after planting).

Citation: Ayorinde, TA; Owolarafe, OK (2023). Effect of operational parameters on the performance of a kenaf harvester. Spanish Journal of Agricultural Research, Volume 21, Issue 4, e0209. https://doi.org/10.5424/sjar/2023214-19688

Received: 07 Jul 2022. Accepted: 19 Sep 2023.

Copyright © **2023 CSIC.** This is an open access article distributed under the terms of the Creative Commons Attribution 4.0 International (CC BY 4.0) License.

Funding: The authors received no specific funding for this work.

Competing interests: There is no competing interest on this research.

Introduction

Kenaf (*Hibiscus cannabinus* L.) is an annual fibre crop grown during the warm season (Bourguignon et al., 2016). It is closely related to cotton and okro and matures in three to four months. It is native to east-central Africa and grows very well in Nigeria (Webber et al., 2002; Makanjuola et al., 2019). The global need for sustainable raw materials for industrial applications and particularly as renewable energy resources has led to the identification and recent acceptance of kenaf as an industrial crop (Jamadi et al., 2021). In terms of cultivation and distribution in Africa,

| Parameter | Specification |
|-----------------------------------|---|
| Dimension $(L \times W \times H)$ | 2240 × 2192 × 800 mm |
| Ground clearance | 150 (mm) |
| Total weight | 850 (kg) |
| Power source | Tractor PTO |
| Tractor power required | 55-70 (hp) |
| PTO speed | 540 rpm |
| Transmission | PTO, gears, chain drive, shafts, bevel and spur gears |
| Height adjustment | Hydraulic |
| Cutting system | Carbonized circular saw blade |
| Cutting width | 900 mm |
| Number of tyres | 4 |

Table 1. Specification of tractor mounted kenaf harvester.

PTO = power take-off

kenaf is quite significant. It is a valuable crop in the area due to its adaptability and numerous uses. Africa's kenaf cultivation areas have grown, with job creating potential and encouraging sustainable practices (Yahaya et al., 2019). This consciousness of kenaf as a natural source of fibre has also expanded worldwide because it is an alternative source of natural fibre, that has carbon dioxide assimilation capability and water purification ability (Kobayashi et al., 2003; Dauda et al., 2013).

Kenaf stems have about 30% and 70% bast fibre and core fibre, in the bark and in the inner core (center of the stems), respectively. It has enormous industrial applications in automobiles, agriculture, building construction, chemical processing, and packaging. Kenaf can be blended with synthetic fibre to make carpets. Its other end-uses include oil and chemical absorbents, animal bedding and horticulture potting mix from the core, livestock feed from the leaf, fibreboard and particle board. The fibre also serves as raw material for jute bags, paper, twine, and plaster of paris production and hence there is a need for serious improvement in the mechanization of kenaf cultivation (Makanjuola et al., 2019).

Kenaf harvesting, which is a major unit operation in kenaf raw material production, is still carried out through labour-intensive manual methods in most parts of Africa and particularly in Nigeria. The use of forage harvesters is still adopted in most cases because kenaf whole stalk harvesters are yet to be available. Dauda et al. (2013) developed a tractor-mounted kenaf harvester that does not have a bailing system. Ayorinde & Owolarafe (2023) designed a kenaf harvester that uses a circular blade cutter for severing and a bailing system for proper on-field packing of the stem to improve the efficiency of the kenaf harvesting system. It is therefore essential to evaluate the effect of operational parameters on the performance of the machine.

Material and methods

Description of the kenaf harvester

The kenaf harvester in Fig.1a was designed to operate with the mechanism of a rotary disc harvester, and its components include circular cutting blades, spur and bevel gears, chains and sprockets, and shafts (with design specifications shown in Table 1). The power train of the machine is driven by the tractor power take-off (PTO), which drives the chain drive system.

The bevel gear is driven by the chain drive at the designed velocity ratio. The bevel gear then transmits power to the second chain drive at a constant velocity ratio, which drives the first and second cutting blades in a concentric motion. The harvester was mounted on the 3-point linkage of the tractor and driven by the PTO of the tractor, as shown in

| Table 2. | Experi | mental | design | for t | the eva | luation. |
|----------|--------|--------|--------|-------|---------|----------|
| | | | | | | |

| Independent parameters | Indices | | |
|------------------------|--|--|--|
| Variety | Cuba 108, Ifeken 400 and Ifeken Di 400 | | |
| Age of plant (weeks) | 10, 12, 14 and 16 | | |
| Forward speed (km/h) | 2, 3.5, 5.0, 6.5 and 7.7 | | |



Figure 1. The fabricated kenaf harvester: (a) front view of the fabricated kenaf harvester; (b) the developed kenaf harvester mounted on a tractor.

Fig. 1b. The machine was designed to accommodate a rack, which will enhance the packing of the stem in bundles (Ayorinde, 2022). This machine was evaluated by varying crop varieties ('Cuba 108', 'Ifeken 400' and 'Ifeken Di 400'), week of harvesting after planting (average stem diameter at Week 10, 12, 14 and 16) and forward speed of machine (2, 3.5, 5, 6.5 and 7.7 km/h).

Experimental procedure for evaluation of the machine

Three varieties of kenaf crop varieties ('Cuba 108', 'Ifeken 400' and 'Ifeken Di 400') were planted at the Obafemi Awolowo University, Ile-Ife Teaching and Research Farm and monitored till the 10th week after planting (WAP). The experimental design for the performance evaluation of the machine (Table 2), is a $3 \times 4 \times 5$ factorial experiment making 60 experimental runs, with 3 replicates, giving 180 runs. The design was subjected to Box-Behnken randomized methodology of the response surface standard design to get the experimental runs (Table 3). Data collected on theoretic field capacity, effective field capacity, and field efficiency were statistically analyzed, to determine the best operation condition of the machine.

Evaluation variables

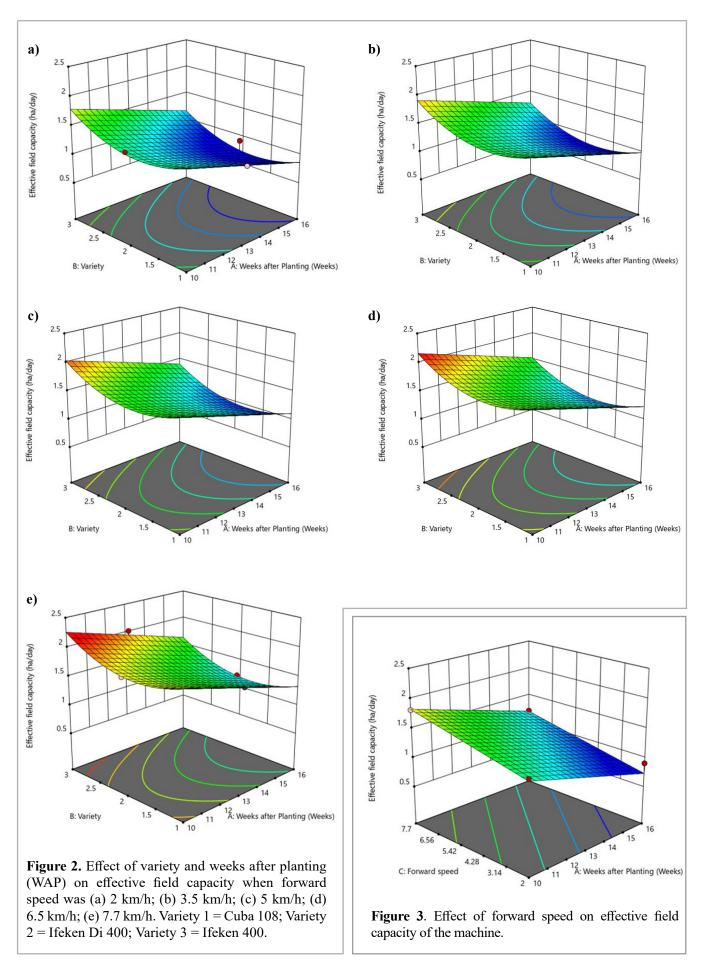
The performance evaluation variables, which include crop and machine variables, are listed as follows:

(a) Crop variables

- Row-to-row spacing was set at 0.10 m intercrop spacing and 0.30 m row spacing during planting.
- Plant stem diameter was measured using a Vernier calliper.
- The crop height of ten randomly selected plants was measured with a meter rule.

| Table 3. Prevailing crop a | nd field condition | during field eva | aluation of kenaf harvester. |
|-----------------------------------|--------------------|------------------|------------------------------|
| | | | |

| Davamatar | Kenaf varieties | | | |
|--|------------------|---------------|---------------|--|
| Parameter - | Cuba 108 | Ifeken Di 400 | Ifeken 400 | |
| Age of plants (weeks) | 10-16 | 10-16 | 10-16 | |
| Row spacing (m) | 0.3×0.1 | 0.3 	imes 0.1 | 0.3 	imes 0.1 | |
| Average numbers of stem in 1 row | 190-240 | 100-170 | 100-120 | |
| Plant population on the field (plants/ha) | 333,333 | 333,333 | 333,333 | |
| Approximate yield of kenaf stem (t/ha) | 18.52 | 21.43 | 16.67 | |
| Average height of kenaf stem above ground surface (m) | 2.7 | 2.9 | 2.5 | |
| Average cutting height of kenaf stem above ground surface (cm) | 15 | 15 | 15 | |
| Average moisture content of kenaf stem at harvest time (%) wb | 69 | 72 | 62 | |
| Average diameter of kenaf stems (mm) | 20.55 | 21.06 | 18.98 | |



| | Run | WAP ^[1] (weeks) | Variety ^[2] | Forward speed (km/h) | TFC ^[3] (ha/day) | EFC ^[4] (ha/day) | FE ^[5] (%) | OL ^[6] (%) |
|----|-----|-------------------------------|------------------------|-------------------------|--------------------------------|--------------------------------|--------------------------|--------------------------|
| 5 | 1 | 10 | I4 | 2 | 1.44 | 1.40 | 97 | 71.22 |
| 10 | 2 | 13 | I1 | 2 | 1.44 | 1.34 | 93 | 74.58 |
| 7 | 3 | 10 | I4 | 7.7 | 5.54 | 1.81 | 33 | 42.11 |
| 15 | 4 | 13 | I4 | 5 | 3.49 | 1.21 | 35 | 19.72 |
| 12 | 5 | 13 | I1 | 7.7 | 5.54 | 2.02 | 36 | 41.01 |
| 4 | 6 | 16 | I1 | 5 | 3.49 | 1.34 | 38 | 17.88 |
| 8 | 7 | 16 | I4 | 7.7 | 5.54 | 1.21 | 22 | 42.11 |
| 1 | 8 | 10 | C1 | 5 | 3.49 | 1.73 | 49 | 19.72 |
| 2 | 9 | 16 | C1 | 5 | 3.49 | 1.10 | 31 | 24.13 |
| 9 | 10 | 13 | C1 | 2 | 1.44 | 1.17 | 81 | 6.9 |
| 3 | 11 | 10 | I1 | 5 | 3.49 | 2.13 | 61 | 46.23 |
| 13 | 12 | 13 | I4 | 5 | 3.49 | 1.21 | 35 | 23.28 |
| 6 | 13 | 16 | I4 | 2 | 1.44 | 0.91 | 63 | 42.11 |
| 11 | 14 | 13 | C1 | 7.7 | 5.54 | 1.65 | 30 | 69.82 |
| 14 | 15 | 13 | I4 | 5 | 3.49 | 1.21 | 35 | 47.83 |

Table 4. Kenaf harvester machine performance.

^[1] WAP = weeks after planting. ^[2]C1 = Cuba 108; I4 = Ifeken Di 400; I1 = Ifeken 400. ^[3] TFC = theoretic field capacity. ^[4] EFC = effective field capacity. ^[5] FC = field capacity. [6] OL = Operational loss.

- Plant population: the number of plants per portion was recorded.
- *(b) Machine variables* The output parameters were measured as follows:
- Theoretic field capacity, ha/h = $\frac{W \times s}{10}$ (1)

where w = effective harvest width (m); s = forward speed (km/h)

 $Actual\,area\,covered\,(ha)$ Effective field capacity, $ha/h = \frac{\pi \tan (\pi a \operatorname{cover}(\pi a))}{\operatorname{Time required to cover the area(h)}} (2)$

• Field efficiency (%) =
$$\frac{Effective field capacity}{Theoretic field capacity}$$
 (3)

• Operational/harvesting losses (%) = $\frac{Mass of stem left on the field}{Total mass of stem on the field}$ (4)

(Dauda et al., 2013)

Results and discussion

The prevailing field condition during evaluation

The prevailing fields condition during the evaluation of this kenaf harvester is presented in Table 3. The row

spacing for the experimental was $0.3 \times 0.1 \text{ m}^2$ and all the varieties of the plant were harvested between the 10th and 16th WAP. The average height of the kenaf stem was above 2.5 m, while the cutting height was around 15 cm above the ground surface.

Effect of operating parameters on the effective field capacity of the machine

The results of the effect of machine operating parameter; crop maturity (WAP), crop variety (V), and forward speed of tractor (FS) on the effective field capacity are presented in Table 4.

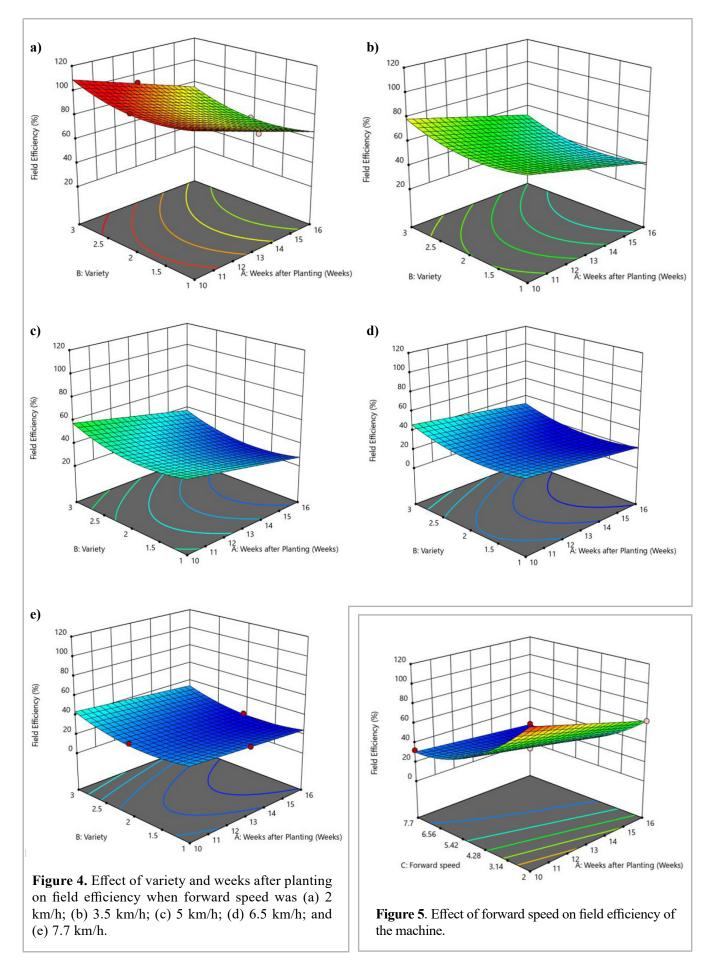
i. Effect of plant maturity on the effective field capacity of the machine

Figure 2 shows that crop maturity affected the effective field capacity of the machine. As the plant matures from week 10 to week 16, the effective field capacity decreased from 2.13 to 0.91 ha/day when other factors remained constant (Table 4). The machine functioned at the highest effective field capacity when the crop was in week 10, and the lowest when the crop was almost drying at week 16 (Fig. 2). This implies that plant maturity increased the crop sectional area and load at maximum tensile stress which had an effect on the effective cutting of the kenaf stem during harvesting.

| Source | Sum of squares | DF | Mean square | F-value | p-value |
|-----------------------|----------------|----|-------------|----------------|----------|
| a) On effective field | l capacity | | | | |
| Model ^[1] | 1.70 | 4 | 0.4250 | 50.16 | < 0.0001 |
| WAP | 0.7889 | 1 | 0.7889 | 93.11 | < 0.0001 |
| V | 0.1773 | 1 | 0.1773 | 20.92 | 0.0010 |
| FS | 0.4380 | 1 | 0.4380 | 51.70 | < 0.0001 |
| V^2 | 0.2956 | 1 | 0.2956 | 34.89 | 0.0001 |
| Residual | 0.0847 | 10 | 0.0085 | | |
| Lack of fit | 0.0847 | 8 | 0.0106 | | |
| Pure error | 0.0000 | 2 | 0.0000 | | |
| Cor Total | 1.78 | 14 | | | |
| b) On field efficient | ey | | | | |
| Model | 8185.65 | 6 | 1364.27 | 357.45 | < 0.0001 |
| WAP | 913.07 | 1 | 913.07 | 239.23 | < 0.0001 |
| V | 173.87 | 1 | 173.87 | 45.56 | 0.0001 |
| FS | 5718.38 | 1 | 5718.38 | 1498.27 | < 0.0001 |
| WAP*FS | 132.41 | 1 | 132.41 | 34.69 | 0.0004 |
| V^2 | 261.24 | 1 | 261.24 | 68.45 | < 0.0001 |
| FS ² | 1055.32 | 1 | 1055.32 | 276.50 | < 0.0001 |
| Residual | 30.53 | 8 | 3.82 | | |
| Lack of fit | 30.53 | 6 | 5.09 | | |
| Pure error | 0.0000 | 2 | 0.0000 | | |
| Cor Total | 8216.18 | 14 | | | |
| c) On operational lo | osses | | | | |
| Model | 4308.25 | 4 | 1077.06 | 6.00 | 0.0100 |
| V | 437.04 | 1 | 437.04 | 2.43 | 0.1499 |
| FS | 0.0072 | 1 | 0.0072 | 0.0000 | 0.9951 |
| V*FS | 2327.58 | 1 | 2327.58 | 12.96 | 0.0049 |
| FS ² | 1543.62 | 1 | 1543.62 | 8.59 | 0.0150 |
| Residual | 1796.24 | 10 | 179.62 | | |
| Lack of fit | 1327.72 | 8 | 165.96 | 0.7085 | 0.7015 |
| Pure error | 468.52 | 2 | 234.26 | | |
| Cor Total | 6104.48 | 14 | | | |

Table 5. ANOVA of the effect of operation parameters on effective field capacity, field efficiency and operational losses

^[1] WAP = weeks after planting. V = variety of kenaf. FS = forward speed



This finding is in agreement with previous research reports on cutting tests for the kenaf stem (Ghahraei et al., 2011) and on the mechanical properties of varieties of kenaf (Raji & Aremu, 2017). The analysis of variance of the effect of operational parameters of the machine on the effective field capacity (Table 5a) showed that the p-values of WAP, V, and FS were 0.0001, 0.0010 and 0.0001 respectively, which implies that the effect of all the operation parameters was statistically significant.

ii. Effect of plant variety on the effective field capacity of the machine

The effect of crop variety on the effective field capacity of the machine was high because of variation in the morphology of each of the plant varieties. The maximum (2.13 ha/day) and minimum (0.91 ha/day) effective field capacity were recorded when 'Ifeken 400' and 'Ifeken Di 400' were harvested, respectively. Similar findings were reported by Dauda et al. (2013) and Falana et al. (2020).

iii. Effect of forward speed on the effective field capacity of the machine

Figure 3 shows that as the speed increased from 2.0 to 7.7 km/h, the effective field capacity increased from 0.91 to 2.13 ha/day. The lowest effective field capacity was recorded at 2 km/h and the highest at 7.7 km/h. This agrees with similar researches conducted by Helmy et al. (2010) on rice, Ismail & Abdel-Mageed (2010) on wheat, and Dauda et al. (2013) on kenaf. Analysis of the variance of the effect of the forward speed of tractor on the effective field capacity of machine showed that the forward speed is significant since it has a p-value lower than 0.0500.

Effect of operating parameters on the field efficiency

The result of the effect of machine operation parameters; crop maturity (WAP), crop varieties (V) and forward speed of tractor (FS) on the field efficiency is presented in Table 4.

i. Effect of plant maturity on the field efficiency of machine

The field efficiency of the machine decreased with increasing plant maturity when other factors remained constant. The maximum field efficiency recorded was 97% in the 10th week while the minimum was 22% in 16th week. The 3D surface graph in Fig. 4 shows a similar trend of drop in the machine efficiency at forward speed and crop variety to as low as 22%. A similar result was reported by Falana et al. (2020). The analysis of variance showed that all machine operational factors had a significant effect on the field efficiency. Table 5b shows that the p values of the

effect of all the selected parameters were lower than 0.05.

ii. Effect of plant variety on the field efficiency of the machine

It could be observed from Fig. 4 that plant variety affected the field efficiency. The highest field efficiency (97%) and the lowest field efficiency (22%) were recorded when 'Ifeken Di 400' was harvested (when other machine operation parameters were constant). The result aligns with the findings of Dauda et al. (2013) for a tractor-mounted kenaf harvester and those of Abd-El Mawla (2015) for a sugarcane harvester.

iii. Effect of forward speed of the tractor on the field efficiency of the machine

The field efficiency of the machine increased as the forward speed of the tractor decreased from 7.7 to 2.0 km/h as shown in Fig. 5. The highest and the lowest field efficiencies were 97 and 22%, respectively. This result agrees with an earlier report on a tractor-mounted kenaf harvester by Dauda et al. (2013). This effect was observed to be statistically significant as shown in Table 5b.

Effect of operation parameters on operational loss of the machine

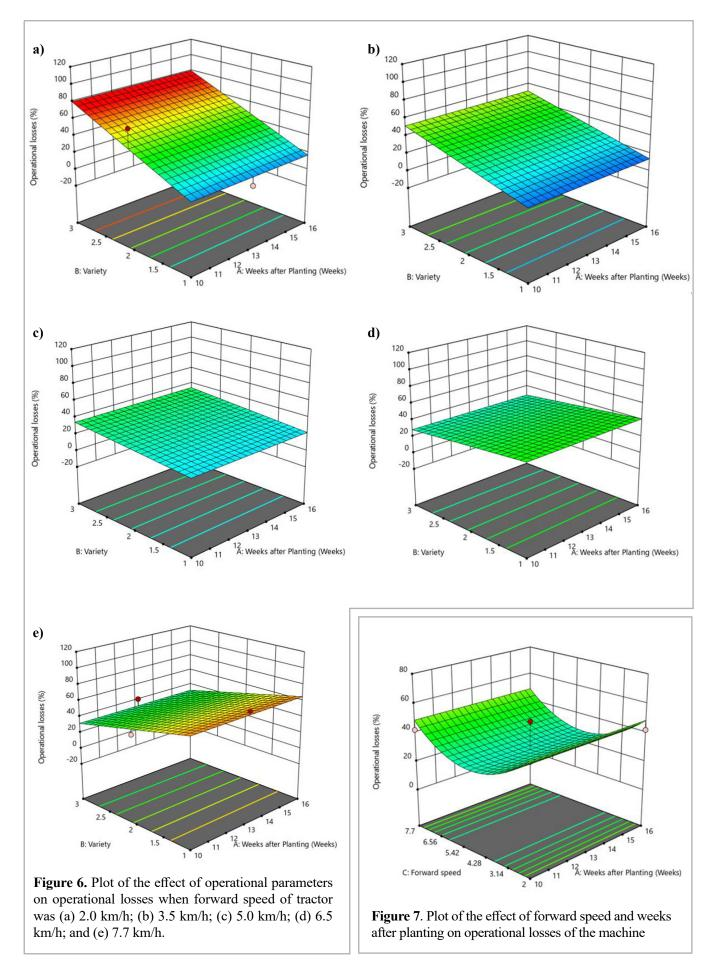
The effect of the operation parameters on the operational loss of the machine is shown in Fig. 6. The operational loss of the machine is the head loss, which accounts for the quality of cut of the plant stem during harvesting.

i. Effect of plant maturity on the operational loss of the machine

The effect of crop maturity on the operational loss of the machine as shown is the 3D response surface graphs in Fig. 6. The operational loss of the machine decreased as the crop matured. The highest operational loss was 71.6%, which was obtained when the crop was at 10 WAP and the lowest (6.9%) was obtained at 16 WAP. This implies that high value of operational loss was obtained when the crop was 10 WAP. The high value of percentage operational loss was because the plant was not able to provide the counter shear needed for effective cutting when the crop had a large surface area and height.

ii. Effect of plant variety on the field operational loss of the machine

The crop variety also affects the operating loss of the machine. The graph showed that the lowest operational loss (6.9%) was obtained when 'Cuba 108' was evaluated, while the highest (74.6%) was obtained when 'Ifeken 400' was evaluated. Analysis of variance (Table 5c) showed



that the effect of plant variety on the operational loss of the machine was not significant because the p-value of the plant variety was 0.1499. Similar research by Alandkar (2017) on sorghum stalk cutter supports this observation.

iii. Effect of forward speed of the tractor on the operational loss of the machine

The 3D response surface graph in Fig. 7 and Table 4 shows that the operational loss decreased as the forward speed of the machine decreased. The highest and the lowest operational loss is 74.6% at 5 km/h and 6.9% at 2 km/h, respectively. The analysis of variance in Table 5c shows that the effect of forward speed on the operational loss of the machine is not statistically significant because the p-value was 0.9951. This result agrees with the report of Alandkar (2017) on sorghum stalk cutter.

Conclusions

The study shows that the tractor mounted kenaf harvester has a high effective field capacity of 2.13 ha/day when the crop maturity is 10 WAP, 'Ifeken 400' is harvested, and the forward speed of the machine is 7 km/h, with the highest field efficiency of 97% when the crop maturity is 10 WAP, 'Ifeken 400' is harvested, and the forward speed of the machine is 2 km/h, but operational loss is high when kenaf is harvested at 10 WAP, 'Ifeken 400' is harvested, and the machine forward speed is 5 km/h. The operation parameters have an effect on the performance of the tractor-mounted kenaf harvester, and during further research, a countershear mechanism should be incorporated into the machine design to minimize operational loss of the machine.

Authors' contributions

- Conceptualization: O.K. Owolarafe, T. A. Ayorinde Data curation: T. A. Ayorinde Formal analysis: T. A. Ayorinde Funding acquisition: T. A. Ayorinde Investigation: T. A. Ayorinde Methodology: O. K. Owolarafe, T. A. Ayorinde Project administration: O. K. Owolarafe Resources: T. A. Ayorinde Software: T. A. Ayorinde Supervision: O. K. Owolarafe Validation: T. A. Ayorinde Visualization: T. A. Ayorinde Writing – original draft: T. A. Ayorinde Writing – review & editing: O. K. Owolarafe, T. A.
- Writing review & editing: O. K. Owolarate Ayorinde

References

Abd-El Mawla HA, 2015. Sugarcane mechanical harvesting evaluation of local application. J Soil Sci Agr Eng Mansoura Univ 6(1): 129-141. https://doi.org/10.21608/js-sae.2015.41814

- Alandkar NA, 2017. Development and performance evaluation of sorghum stalk cutter. Thesis submitted for the degree of Master of Technology in Farm Machinery and Power Engineering, Naik Marathwada Krishi Vidyapeeth Parbhani. India.
- Ayorinde TA, 2022. Development of an improved tractor mounted kenaf harvester. Ph.D. thesis, Dept Agr Environ Eng, Obafemi Awolowo Univ, Ile Ife, Nigeria.
- Ayorinde TA, Owolarafe OK, 2023. Development of tractor mounted kenaf harvester. Acta Technica Corviniensis -Bulletin of Engineering XVI, Fascicule 2.
- Bourguignon M, Moore K, Lenssen A, Archontoulis S, Goff B, Baldwin B, 2016. Kenaf productivity and morphology, when grown in Iowa and in Kentucky. Ind Crops Prod 94. https://doi.org/10.1016/j.indcrop.2016.09.044
- Dauda SM, Ahmad D, Khalina A, Jamarei O, 2013. Performance evaluation of a tractor mounted kenaf harvesting machine. Acad Res Int 4(2): 70-81. https://doi. org/10.1016/j.aaspro.2014.11.051
- Falana OB, Aluko OB, Adetan DA, Osunbitan JA, 2020. Determining the efficiency of a modified brush cutter for kenaf (*Hibiscus cannabinus*) harvesting. Agr Eng Int 22(2): 59-67.
- Ghahraei O, Ahmad D, Khalina A, Suryanto H, Othman J, 2011. Cutting tests of kenaf stems. TASABE 54(1): 51-56. https://doi.org/10.13031/2013.36252
- Helmy M, Fouda T, Derbala A, Kassem H, 2010. Developing the transmission system of the combine cutting device for harvesting rice crop. Misr J Agr Eng 27(2): 426-437. https://doi.org/10.21608/mjae.2010.105763
- Ismail Z, Abdel-Mageed A, 2010. Workability and machinery performance for wheat harvesting. Misr J Agr Eng 27(1): 90-103. https://doi.org/10.21608/mjae.2010.106860
- Jamadi A, Razali N, Petrů M, Taha M, Muhammad N, Ilyas R, 2021. Effect of chemically treated kenaf fibre on mechanical and thermal properties of PLA composites prepared through fused deposition modeling (FDM). Polymers 13(19): 3299. https://doi.org/10.3390/polym13193299
- Kobayashi Y, Otsuka K, Taniwaki K, Sugimoto M, Kobayashi K, 2003. Development of kenaf harvesting technology using a modified sugarcane harvester. Jap Agr Res Quart 37(1): 65-69. https://doi.org/10.6090/jarq.37.65
- Makanjuola GA, Ayorinde TA, Aluko OB, Owolarafe OK, Sanni LA, 2019. Performance evaluation of a kenaf decorticator. Agr Eng Int 21(1): 192-202.
- Raji AO, Aremu DO, 2017. Mechanical properties of varieties of kenaf (*Hibiscus cannabinus*) stem. Glob J Sci Front Res Agr Vet 17(6), vers 1.0.
- Webber CL, Bledsoe VK, Bledsoe RE, 2002. Kenaf harvesting and processing. In: Trends in new crops and new uses; Janick J &Whipkey A (eds). ASHS Press, Alexandria, VA, USA, Vol 9, pp: 340-347.
- Yahaya MS, Abubakar U, Musa U, 2019. Potentials and challenges of kenaf (*Hibiscus cannabinus* L.) production in Africa. Afr J Agr Res 14(31): 1442-1451.