





⁹ UNIVERSIDAD **NACIONAL** DE COLOMBIA

Application of biodegradable coatings on 'Tommy Atkins' mango for export

Paloma Bispo Coelho^{*a*}, Acácio Figueiredo Neto^{*a*}, Marylia Sousa Costa^{*b*}, Antonio Pereira Filho^{*a*}, Tamires Damasceno da Silva^{*a*} & Carolina María Sánchez-Sáenz^{*c*}

^a University of the São Francisco Valley, Petrolina-PE, Brazil, paloma_bcoelho@hotmail.com, acacio.figueiredo@univasf.edu.br, tonyunivasf@gmail.com, tamiresdamasceno95@gmail.com

^b Federal University of Campina Grande, Campina Grande-PB, Brazil, marylia.sousacosta@gmail.com ^c Universidad Nacional de Colombia, Sede Bogotá, Faculty of Engineering, Bogotá D.C., Colombia, cmsanchezs@unal.edu.co

Received: April 17th, 2021. Received in revised form: November 2nd, 2021. Accepted: November 9th, 2021

Abstract

This study evaluates the effect of a low-cost biodegradable coating formulated with potato starch, rice starch, cassava starch, and gelatin on the postharvest quality of 'Tommy Atkins' mango. The experimental design was completely randomized, arranged in a 7x6 factorial scheme with four replications per treatment. The data were subjected to analysis of variance using the Tukey test at 5% probability. After coating, the fruits were stored under ambient conditions (25 ± 3 °C and $65 \pm 5\%$ RH) for 10 days, with analysis every two days. The variables analyzed were: fruit firmness, weight loss, total soluble solids, total titratable acidity, total soluble solids/titratable acidity ratio, delta absorbance (DA) index, colorimetric analysis of the peel and pulp, and ascorbic acid content. The application of biodegradable coatings did not extend the shelf life of 'Tommy Atkins' mango during storage.

Keywords: storage; conservation; starch; postharvest.

Aplicación de recubrimientos biodegradables en mango 'Tommy Atkins' para exportación

Resumen

Este estudio evaluó el efecto de los recubrimientos biodegradables de bajo costo, con formulaciones de almidón de papa, almidón de arroz, fécula de maíz y gelatina en la calidad postcosecha del mango variedad "Tommy Atkins". El diseño utilizado fue completamente al azar, aleatorio, dispuesto en esquema factorial 7x6, con cuatro repeticiones por tratamiento. Los datos fueron sometidos a análisis de varianza, aplicándose el test Tukey al 5% de probabilidad. Los frutos fueron almacenados en condiciones ambientales (25 ± 3 °C y $65 \pm 5\%$ HR), por 10 días, y analizados cada dos días. Las variables analizadas fueron: firmeza, pérdida de peso, sólidos solubles totales, acidez titulable total, relación sólidos solubles totales/acidez titulable, índice DA, análisis colorimétrico de piel y pulpa y ácido ascórbico. La aplicación de los recubrimientos biodegradables no aumentó la vida útil del mango variedad "Tommy Atkins", con relación a los días de almacenamiento.

Palabras clave: almacenamiento; conservación; almidón; poscosecha.

1. Introduction

Mango (*Mangifera indica L*.) is an important tropical fruit in terms of production, consumption (attractive aroma and flavor), and nutritional value. It is rich in minerals, carbohydrates, and carotenoids, being in the ranking of the most commercialized fruits in the world [1,2]. Its main world producer is Asia, which accounts for about 74.30% of the global mango production [1].

Brazil is a major producer of mango due to its edaphoclimatic conditions. This fruit is one of the most exported in the country, with a record shipment in 2019: 221,913 thousand tons, meaning an increase of 30% in relation to the volume of the previous year. Although present

© The author; licensee Universidad Nacional de Colombia.

DOI: https://doi.org/10.15446/dyna.v88n219.95148

How to cite: Coelho, P.B., Neto, A.F., Costa, M.deS., Filho, A.P., Silva, T.D. and Sánchez-Sáenz, C.M., Application of biodegradable coatings on 'Tommy Atkins' mango for export. DYNA, 88(219), pp. 197-202, October - December, 2021.

in several Brazilian states, mango production is more representative in certain regions, the main one being the São Francisco Valley, Pernambuco/Bahia [3].

Despite this importance, growers face a huge challenge with postharvest losses of the fruit, which result from the biochemical processes and physiological deterioration that occur during ripening. These processes reduce moisture content and lead to the appearance of wrinkles and wilting, substantially reducing the commercial value of fruits [4,5].

The use of biodegradable coatings based on polysaccharides, lipids, and proteins arises as an attractive technological alternative to minimize these losses with a view to prolong the shelf life of fruits. This alternative enhances the conservation of fruits and vegetables by reducing gas exchange and water loss between food and the environment, preserving texture and nutritional value and thus improving the commercial aspect [6].

Several studies have used biodegradable coatings to improve the postharvest quality of mangoes. For example, [7] observed the maintenance of mango quality after coating with chitosan. In addition, [4] evaluated the effect of edible coatings based on cassava starch and chitosan on the postharvest life of 'Tommy Atkins' mango. The authors observed an increase of 3 days in shelf life and lower respiratory rates.

In this context, this study evaluates the effect of a lowcost biodegradable coating formulated with potato starch, rice starch, cassava starch, and gelatin on the postharvest quality of 'Tommy Atkins' mango for export.

2. Materials and methods

Tommy Atkins' mangoes were harvested at maturation stage 2 and selected according to the uniformity of color, size, and the absence of mechanical and physiological injuries. These fruits were grown in an orchard belonging to the company Special Fruit - Importação e Exportação LTDA, in Petrolina city, Pernambuco State, Brazil. Potato and rice starch were provided by the company Agrícola Horizonte LTDA. Cassava starch (brand Amafil) was purchased commercially. Type A gelatin and sorbitol were purchased from the company Ingredientes-online.

To prepare the 5% gelatin coating (5% GEL), 5 g of gelatin was hydrated in 100 mL of distilled water for 1 hour, and then heated to 85 °C for 10 minutes. To maximize the plasticization of coatings, sorbitol was added at 5% the gelatin mass (0.25 g). The solution was subjected to magnetic stirring until complete homogenization, and then reserved.

To prepare the suspensions made of potato starch - POT, rice starch - RIC, and cassava starch - CAS, 3 g of each was added to 100 mL of distilled water and sorbitol at 10% the starch mass (0.3 g). The suspensions were then heated to 85 °C in a water bath for different times (5 minutes for CAS, 3 minutes for POT and RIC).

The reserved gelatin solution was added separately to each starch suspension, forming three different coatings: 5% GEL/CAS; 5% GEL/POT; and 5% GEL/RIC. Afterwards, the same methodology was used to obtain coatings containing 10% gelatin (10% GEL) combined with potato, rice, and cassava starch. The only difference was the amount of gelatin used (10 g), with a proportional amount of sorbitol. The following

coatings were thus obtained: 10% GEL/CAS; 10% GEL/POT; and 10% GEL/RIC. This methodology was used by [8].

The experiment was conducted at the Agricultural Products Storage Laboratory of the Federal University of Vale do São Francisco in Juazeiro city, Bahia State, Brazil. The fruits were sanitized in a hypochlorite solution (0.01%) for 15 minutes and placed at room temperature until complete drying. The coatings were applied by immersion, in which the fruit was immersed for one minute in the coating solution, staying at room temperature until complete drying. For the control treatment, the fruit was immersed in distilled water for 1 minute. Rigid polystyrene trays were used as packaging materials in which the fruits were stored under ambient conditions (25 ± 3 °C and 65 ± 5 % RH), in a laboratory bench, for 10 days. Four fruits per treatment were randomly sampled every two days [9].

Firmness analysis (N) included the use of a digital penetrometer (Instrutherm PTR-300). Whole mangoes were perforated in the median region and on both sides of each fruit using a uniform force with a 6 mm tip. The result was obtained and expressed in Newtons (N). Weight loss (%) was quantified by a semianalytical balance (BEL Engineering) with a minimum capacity of 0.5 g and a maximum of 5200 g.

Total soluble solids (TSS) was obtained through direct reading on a digital refractometer (Hanna Instruments, model HI 96804), with a scale in degrees Brix, according to the methodology of the Adolfo Lutz Institute [10]. Total titratable acidity (TTA) was analyzed using the acidimetric method, also according to the methodology of the Adolfo Lutz Institute [10]. The TSS/TTA ratio was calculated by the ratio between TSS and TTA [10].

Delta absorbance (DA) index was obtained using a portable spectrophotometer (DA-meter®, Turoni, Italy). It was estimated by the difference between the absorbance values measured at 670 and 720 nm [11], in both sides of each fruit in the sample. Colorimetry analysis considered color parameters in mango peel and pulp, determined using the Konica Minolta CR-400® colorimeter-spectrophotometer with the CIELAB color system, obtaining L*, a*, and *b values. Ascorbic acid content was determined by titration with Tillman's reagent according to the methodology described in [10].

The experimental design was completely randomized, arranged in a 7x6 factorial scheme with four replications per treatment. The first factor corresponds to coatings (control-without coating; 5% GEL/CAS; 5% GEL/POT; 5% GEL/RIC; 10% GEL/CAS; 10% GEL/POT; and 10% GEL/RIC). The second factor corresponds to storage time (0, 2, 4, 6, 8, and 10 days), with analysis every two days. The data were subjected to analysis of variance (ANOVA) using the Tukey test at 5% probability with the aid of the statistical program ASSISTAT 7.7 [12]. In case of significant difference, the data were subjected to regression analysis through the SigmaPlot 10.0 program.

3. Results and discussion

Analysis of variance showed a significant difference ($p \le 0.05$) between the coatings used and the total storage period, for all analyzed variables. Firmness decreased for all treatments, especially for the control Fig. 1. Changes in fruit

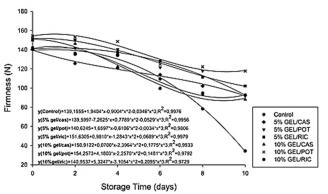


Figure 1. Firmness (N) of 'Tommy Atkins' mangoes with different types of coatings, stored under ambient conditions (25 ± 3 °C and $65 \pm 5\%$ RH), in a period of 10 days of storage. Source: The authors.

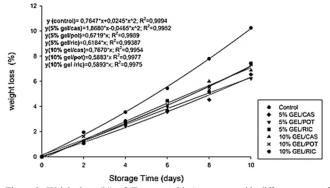


Figure 2. Weight loss (%) of 'Tommy Atkins' mangoes with different types of coatings, stored under ambient conditions (25 ± 3 °C and 65 ± 5 % RH), in a period of 10 days of storage. Source: The authors.

firmness, and consequently in fruit texture, usually correlate with starch hydrolysis in sugar and the degradation of pectin in the cell wall during ripening [7]. Fruits coated with 10% GEL/POT remained with about 76.24% of their firmness at the end of the 10 days of storage, making it the most efficient treatment Fig. 1.

All treatments showed an increasing weight loss Fig. 2, corroborating with the study by [4]. However, the coatings were efficient in reducing weight loss. Fruits coated with 5% GEL/CAS and 5% GEL/POT better maintained their mass Fig. 2.

Total soluble solids (TSS) increased for all treatments Fig. 3, corroborating with [13]. In that study, 'Palmer' mangoes had an increase in TSS during storage in all treatments, demonstrating that the ripening process was not totally interrupted by the coatings. The treatment with 10% GEL/RIC was more efficient in delaying the evolution of TSS, with average values of 6.60 °Brix at the end of storage.

Total titratable acidity (TTA) decreased for all treatments Fig. 4A, with uncoated fruits showing the greatest reduction, around 71.43%. Fruits with 10% GEL/RIC showed greater acidity, with an average concentration of 0.75 g.100⁻¹ at the end of storage, showing a small increase of 0.06 g.100⁻¹ between the sixth and eighth day of storage, as observed by [13]. The TSS/TTA ratio was higher for the control treatment Fig. 4B, also corroborating with the aforementioned author.

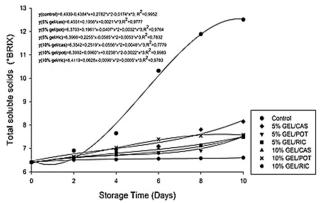


Figure 3. Total soluble solids (°Brix) of 'Tommy Atkins' mangoes with different types of coatings, stored under ambient conditions (25 ± 3 °C and $65 \pm 5\%$ RH), in a period of 10 days of storage. Source: The authors.

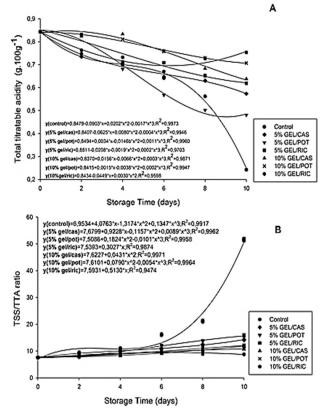


Figure 4. (A) Total titratable acidity (TTA) and (B) TSS/TTA ratio of 'Tommy Atkins' mangoes with different types of coatings, stored under ambient conditions (25 ± 3 °C and $65 \pm 5\%$ RH), in a period of 10 days of storage.

Source: The authors.

Ascorbic acid content decreased for all treatments. Notwithstanding, the decrease was smaller for coated fruits, mainly for those coated with rice starch. For 5% GEL/RIC, the loss was 3.94%; for 10% GEL/RIC, 2.95%. Thus, the loss was lower for the composition with higher gelatin content Fig. 5.

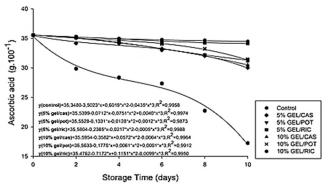


Figure 5. Ascorbic acid of 'Tommy Atkins' mangoes with different types of coatings, stored under ambient cnditions (25 ± 3 °C and $65 \pm 5\%$ RH), in a period of 10 days of storage. Source: The authors.

The delta absorbance (DA) index tends to decrease with advancing maturation, possibly due to the reduction in green color resulting from chlorophyll degradation [11]. The control treatment had the greatest reduction in DA index during storage, indicating fruit ripening and change in peel color Fig. 6. Among the coatings, 10% GEL/RIC promoted a greater change in fruit color, which may reflect chlorophyll degradation [14].

The color of fruit peel changed during storage. The control showed a reduction in green color Fig. 7, with an increase in a* value due to chlorophyll degradation and carotenoid synthesis during ripening [15]. Coated fruits showed the opposite behavior, with an increase in green color possibly due to the influence of coating on the mango metabolism, causing anthocyanin degradation and maintaining chlorophyll content [16].

Furthermore, yellow-orange tones and brightness increased for all treatments, given the increase in b* Fig. 8A and L* Fig. 8B values, respectively. Gelatin contributed to the increase in brightness. Therefore, on the second day of storage, the fruits had greater brightness than the control Fig. 8B, which corroborates with [8]. However, as the L* brightness also correlates with increased fruit brightness, the control showed a substantial increase in carotenoid content between the eighth and tenth day, making fruit peel more yellow and with lighter tones [17].

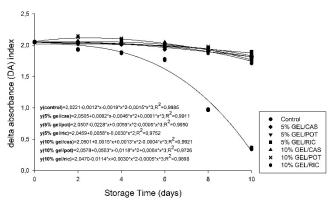


Figure 6. Delta absorbance (DA) index of 'Tommy Atkins' mangoes with different types of coatings, stored under ambient conditions (25 ± 3 °C and $65 \pm 5\%$ RH), in a period of 10 days of storage. Source: The authors.

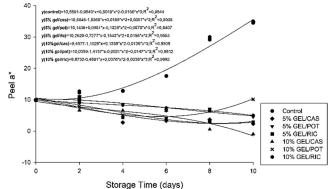


Figure 7. Color peel a* of 'Tommy Atkins' mangoes with different types of coatings, stored under ambient conditions (25 ± 3 °C and $65 \pm 5\%$ RH), in a period of 10 days of storage. Source: The authors.

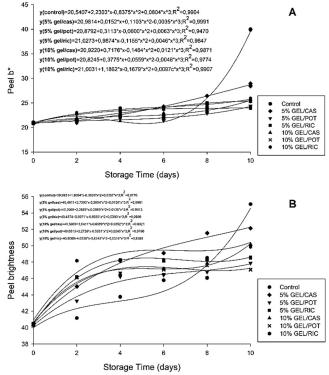


Figure 8. (A) Color peel b*, (B) brightness L* of 'Tommy Atkins' mangoes with different types of coatings, stored under ambient conditions (25 ± 3 °C and $65 \pm 5\%$ RH), in a period of 10 days of storage. Source: The authors

Fruit pulp became more orange-red as a result of storage for all treatments, given the increase in a* value Fig. 9A. This corroborates with the study by [18]. The b* value also increased for all treatments Fig. 9B, as observed by the aforementioned authors. The coatings increased pulp brightness Fig. 9C, mainly 5% GEL/POT and 5% GEL/RIC. This effect may be related to the higher water content retained in the pulp, improving the reflection of the light incident [17].

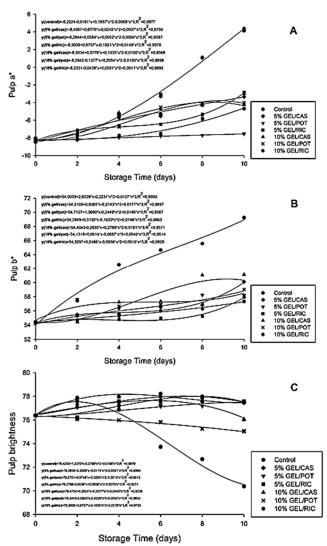


Figure 9. (A) Color pulp a*, (B) Color pulp b*, (c) pulp brightness L* of 'Tommy Atkins' mangoes with different types of coatings, stored under ambient conditions (25 ± 3 °C and $65 \pm 5\%$ RH), in a period of 10 days of storage. Source: The authors

4. Conclusion

The application of biodegradable coatings did not extend the shelf life of 'Tommy Atkins' mango during storage days. Notwithstanding, the treatment preserved fruit mass and firmness, delayed ripening by reducing total soluble solids, delayed the decrease in total titratable acidity, decreased chlorophyll degradation in the peel, and increased pulp and peel brightness.

Acknowledgements

The authors would like to thank the Federal University of Vale do São Francisco (UNIVASF), the Postgraduate Program in Dynamics of Semiarid Development (PPGDIDES) and The Department of Civil and Agricultural Engineering, Faculty of Engineering, Universidad Nacional de Colombia.

References

- Ntsoane, M.L., Zude-Sasse, M., Mahajan, P. and Sivakumar, D., Quality assessment and postharvest technology of mango: a review of its current status and future perspectives, Scientia Horticulturae, 249, pp. 77-85, 2019. DOI: 10.1016/j.scienta.2019.01.033
- [2] Pinto, R.J., Saúco, V.G., Mitra, S.K. and Ferreira, F.R., Responsabilidade social e sustentabilidade no agronegócio da manga do submédio do vale do São Francisco, Revista em Agronegocio e Meio Ambiente, 10, pp. 155-176, 2017. DOI: 10.17765/2176-9168.2017v10nEd.esp.p155-176
- [3] Anuário brasileiro de HORTI&FRUTI 2020. Editora Gazeta, Santa Cruz do Sul, Brasil, [online]. 2020, pp. 81-83. [date of Reference March 10th of 2021]. Available at: http://www.editoragazeta. com.br/produto/anuario-brasileiro-de-horti-fruti-2020/
- [4] Camatari, F.O.S., Santana, L.C.L.A., Carnelossi, M.A.G., Alexandre, A.P.S., Nunes, M.L., Goulart, M.O.F., Narain, N. and Silva, M.A.A.P., Impact of edible coatings based on cassava starch and chitosan on the post-harvest shelf life of mango (Mangifera indica) 'tommy atkins' fruits, Food Science and Technology, 38, pp. 86-95, 2018. DOI: 10.1590/1678-457X.16417
- [5] Costa, J.D.S., Neto, A.F., Almeida, F.A.C. and Costa, M.S., Conservation of 'Tommy atkins' mangoes stored under passive modified atmosphere, Revista Caatinga, 31(1), pp. 117-125, 2018. DOI: 10.1590/1983-21252018v31n114rc
- [6] Menezes, K.R.P., Santos, G.C.S., Oliveira, O.M., Sanches, A.G., Cordeiro, C.A.M. and Oliveira, A.R.F., Influência dos revestimentos comestíveis na preservação da qualidade pós-colheita de tomate de mesa, Colloquium Agrariae, 13(3), pp. 14-28, 2017. DOI: 10.5747/ca.2017.v13.n3.a170
- [7] Khaliq, G., Nisa, M., Ramzan, M. and Koondhar, N., Textural Properties and enzyme activity of Mango (Mangifera indica L) fruit coated with chitosan during storage. Journal of Agricultural Studies, 5(2), pp. 32-50, 2017. DOI: 10.5296/jas.v5i2.10946
- [8] Fakhouri, F.M., Fontes, L.C.B., Gonçalves, P.V.M., Milanez, C.R., Steel, C.J. and Collares-Queiroz, F.P., Filmes e coberturas comestíveis compostas à base de amidos nativos e gelatina na conservação e aceitação sensorial de uvas Crimson, Ciência e Tecnologia de Alimentos, 27(2), pp. 369-375, 2007. DOI: 10.1590/S0101-20612007000200027
- [9] Serpa, M.F.P., Castricini, A., Mitsobuzi, G.P., Martins, R.N., Batista, M.F. and Almeida, T.H., Conservação de manga com uso de fécula de mandioca preparada com extrato de cravo e canela, Revista Ceres, 61(6), pp. 975-982, 2014. DOI: 10.1590/0034-737X201461060013
- [10] Instituto Adolfo Lutz. Normas analíticas do Instituto Adolfo Lutz: métodos químicos e físicos para análise de alimentos. 4th ed. IAL, São Paulo, Brasil, [online]. 2008, 1020 P. [date of Reference March 10th of 2021]. Available at: https://wp.ufpel.edu.br/nutricaobromatologia/ files/2013/07/NormasADOLFOLUTZ.pdf
- [11] Costa, J.D.S., Neto, A.F., Costa, M.S., Gomes, J.P., Silva, J.C. and Silva, E.P., Maturação de mangas 'Palmer' e 'Tommy Atkins' avaliadas por espectroscopia baseada no índice DA., Revista Iberoamericana de Tecnología Postcosecha, [Online]. 20(1), 2019. [date of Reference March 10th of 2021]. Available at: http://www.redalyc.org/articulo.oa?id=81359562003
- [12] Silva, F. de A.S. and Azevedo, C.A.V., The assistat Software Version 7.7 and its use in the analysis of experimental data, Afr. J. Agric. Res [Online]. 11(39), pp.3733-3740, 2016. [date of Reference March 10th of 2021]. Available at: https://www.researchgate.net/ publication/308842090_The_Assistat_Software_Version_77_and_its_ use in the analysis of experimental data
- [13] Sousa, S.S., Pinsetta Junior, J.S., Oliveira, K.T.E.F., Rodrigues, E.C.N., Andrade, J.P. and Mattiuz, B., Conservation of 'Palmer' mango with an edible coating of hydroxypropyl. methylcellulose and beeswax. Food Chemistry, 346, art. 128925, 2021. DOI: 10.1016/j.foodchem.2020.128925
- [14] Betemps, D.L., Fachinello, J.C. and Galarça, S.P., Espectroscopia do visível e infravermelho próximo (vis/nir) na avaliação da qualidade de

mangas Tommy Atkins, Revista Brasileira de Fruticultura, No. Especial, pp. 306-313, 2011. DOI: 10.1590/S0100-29452011000500038

- [15] Lopes, A.R., Dragunski, D.C., Caetano, J., Francisco, C.B. and Júnior, L.F.B., Conservação de goiabas com revestimentos comestíveis de amido e caseína com extrato de barbatimão, Engenharia na Agricultura, 26(4), pp. 295-305, 2018. DOI: 10.13083/reveng.v26i4.928
- [16] Thakur, R., Pristijono, P., Golding, J.B., Stathopoulos, C.E., Scarlett, C.J., Bowyer, M., Singh, S.P. and Vuong, Q.V., Development and application of rice starch based edible coating to improve the postharvest storage potential and quality of plum fruit (Prunus salicina), Scientia Horticulturae, (237), pp. 59-66, 2018. DOI: 10.1016/j.scienta.2018.04.005
- [17] Costa, M.S., Costa, J.D.S., Neto, A.F., Quirino, K.R., Araújo, A.J.B. and Almeida, F.A.C., Physical quality of 'Palmer' mango coated with cassava starch. Científica, 44(4), pp. 513-519, 2016. DOI: 10.15361/1984-5529.2016v44n4p513-519
- [18] Ebrahimi, F. and Rastegar, S., Preservation of mango fruit with guarbased edible coatings enriched with Spirulina platensis and Aloe vera extract during storage at ambient temperature. Scientia Horticulturae, 265, art 109258, 2020. DOI: 10.1016/j.scienta.2020.109258

P.B. Coelho, is a BSc. in Chemistry in 2017, from the Federal Institute of Education, Science and Technology of Sertão Pernambucano, Brazil. Currently a MSc. in the Dynamics of Development of the Semiarid Region in the Federal University of the São Francisco Valley – UNIVASF, Brazil. Has experience in the Post-Harvest Technology area. ORCID 0000-0001-8020-1686

A.F. Neto, is a BSc. Eng in Agricultural Engineeringin 2000, from the Federal University of Paraíba, MSc. in Agricultural Engineering in 2003, from the Federal University of Campina Grande and a PhD in Agricultural Engineering in 2012 from the UFV / UFCG, Brazil. He is currently associate professor at the Federal University of the São Francisco Valley – UNIVASF, Brazil. Has experience in the field of agricultural engineering, with emphasis on good agricultural practices (BPA) and logistics for storage of agricultural products.

ORCID 0000-0002-0326-9123

M. de S. Costa, is a BSc. in Food Technology, with Sp. in Processing of Fruit and Vegetable Derivatives area. Currently holds a doctorate in the Agricultural Engineering Department of the UFCG. Has experience in food science and technology area. ORCID: 0000-0001-9593-4233

A.P. Filho, is BSc. in Biological Sciences in 1996, from the Federal University of Piauí – UFPI, Brazil. MSc. in Agricultural Sciences, area of environment and technology in 2004, from the Kyoto University, Japan. PhD. in Agricultural Engineering in 2017, from the State University of Campinas – UNICAMP, Brazil, area of water and soil, with Sandwich Doctorate at the Carbon Management and Sequestration Center (C-MASC) at Ohio State University, USA. Currently, adjunct professor at Federal University of São Francisco Valley (UNIVASF). Has experiences in environmental impact with emphasis in reservoirs water quality and soil sustainability with no-till agriculture in semiarid regions. ORCID 0000-0002-9871-3214

T.D. Silva, is a graduate student of the agricultural engineering and research course with a scholarship from the (PIBIC/CNPq) in post-harvest technology, Federal University of the São Francisco Valley – UNIVASF, Brazil.

ORCID: 0000-0003-4165-4118

C.M. Sánchez-Sáenz, is a BSc. Eng in Agricultural Engineering in 2004, from the Universidad Nacional de Colombia, MSc. in Agricultural Engineering in 2008, and the PhD. in Agricultural Engineering in 2014, from the Universidade Estadual de Campinas, Brazil, and the MSc. in Problem Based Learning in Engineering and Science in 2018, from the Aalborg University, Aalborg, Dinamarca. Currently, she is associate professor in the Civil and Agricultural Engineering Department, Engineering Faculty, Universidad Nacional de Colombia, Bogotá, D.C. Has experience in the Post-Harvest technology area, with emphasis on drying, Near-infrared spectroscopy (NIRS), physical properties of biological materials and experimental design and process optimization. ORCID: 0000-002-2746-7714